#### ■ STEPLIGHT & WALL RECESSED LIGHT



**DOT** family is a range of small recessed wall luminaires with LED light sources. Fitted with world renowned LED manufacturer DOT is highly efficient with low energy consumption. The glare-free cover enables them to be installed where comfortable illumination is required.


**DOT** is available in four different design in both square and round shapes. A very small and shallow housing allows the installation of the fixtures in wall or step that have limited recessing depth. DOT provides directional light for stairways and pathways where comfortable low level of light is preferred.



DO

















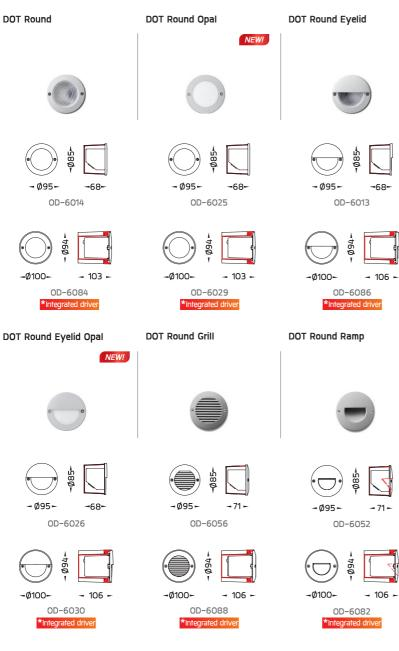
# Specification

- Designed, Manufactured and tested according to IEC 60598. LM6 Die Cast Aluminium body/ GFR polymer body. .
- .
- Stainless steel screws.
- Nano Ceramic surface conversion.
- Double layer coating. Safety glass cover/ Polycarbonate cover. .
- Post-cured silicone gasket. .
- High quality LED module.
- Available with integrated driver or remote driver. Weather proof grommet.
- .
- Installation must be carried out according to the enclosed product manual. .

#### Available Color

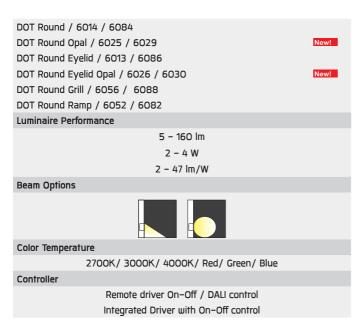
Black	(replace the last 2 digits of ordering code with O1)
Graphite	(replace the last 2 digits of ordering code with O2)
Dark Grey	(replace the last 2 digits of ordering code with O3)
Aluminium Silver	(replace the last 2 digits of ordering code with O4)
White	(replace the last 2 digits of ordering code with 06)
Wooden Brown	(replace the last 2 digits of ordering code with 07)

# DOT



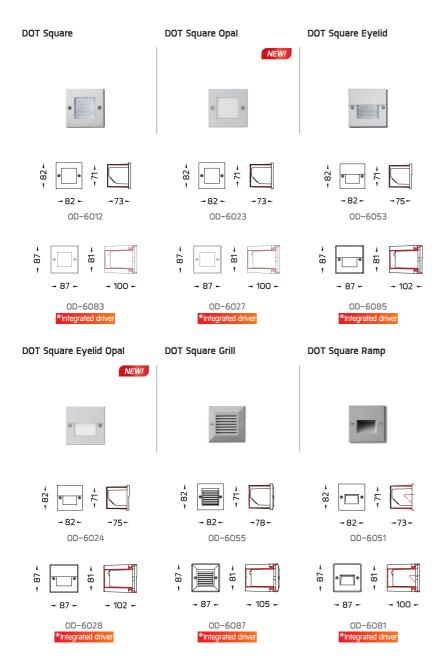
# DOT Round

#### STEPLIGHT & WALL RECESSED LIGHT



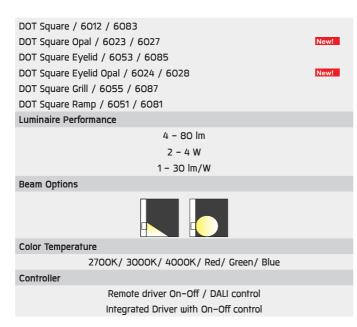
Accessories							
<b>a</b>	CC Driver		Distribution box				

DOT



# **DOT Square**

### STEPLIGHT & WALL RECESSED LIGHT



Accessori	Accessories						
	CC Driver		Distribution box				